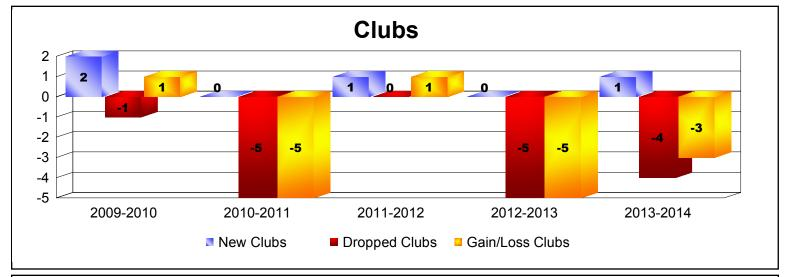
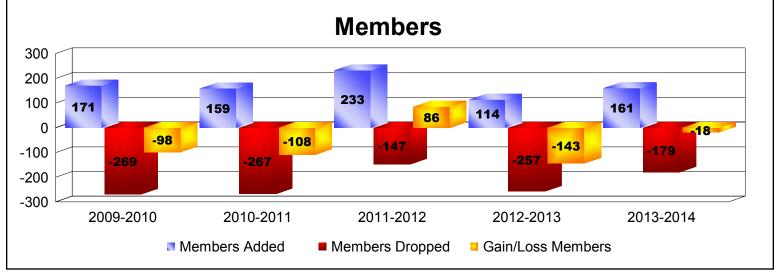
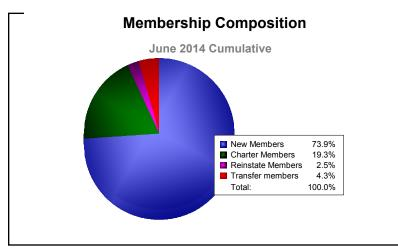
District 310 C

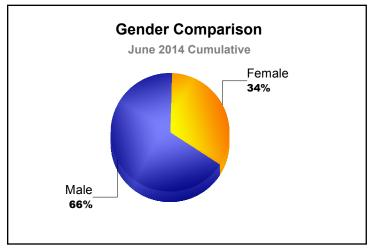
As of June 2014 Cumulative

Year	New Clubs	Dropped Clubs	Gain/ Loss Clubs	New Members	Charter Members	Reinstate Members	Transfer Members	Total Member Added	Total Members Dropped	Gain/ Loss Members
2009-2010	2	-1	1	90	61	4	16	171	-269	-98
2010-2011	0	-5	-5	131	1	20	7	159	-267	-108
2011-2012	1	0	1	198	28	6	1	233	-147	86
2012-2013	0	-5	-5	105	3	5	1	114	-257	-143
2013-2014	1	-4	-3	119	31	4	7	161	-179	-18
Average	1	-3	-2	129	25	8	6	168	-224	-56









MBR0065 Page 1 of 1 9/2/2014 12:30:17PM